

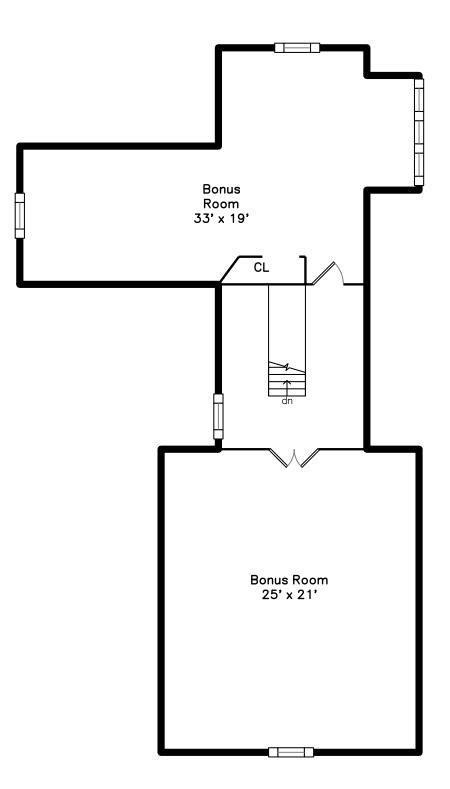
T CL Primary Bedroom 20' x 12' Bedroom 12' x 12' 릾 CL CL  $\odot$ Bedroom ĊL 15' x 11' Kitchen \* CL 15' x 13' Foyer 9' x 8'  $\diamondsuit$ Mud 1 CL Room 5' x 3 Dining Room 11' x 8' Living Room 23' x 14' Family Room 14' x 11' **T**E -

Main

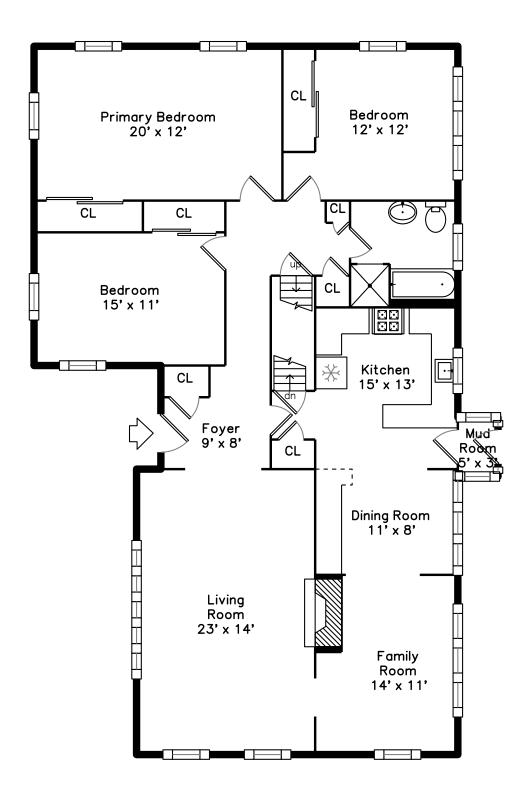
## 253 Pond Street Winchester, MA 01890 PicturePlan by <del>divisione</del>

Measurements may not be 100% accurate. Floor plans are provided for convenience only. Room sizes are not used to calculate area.

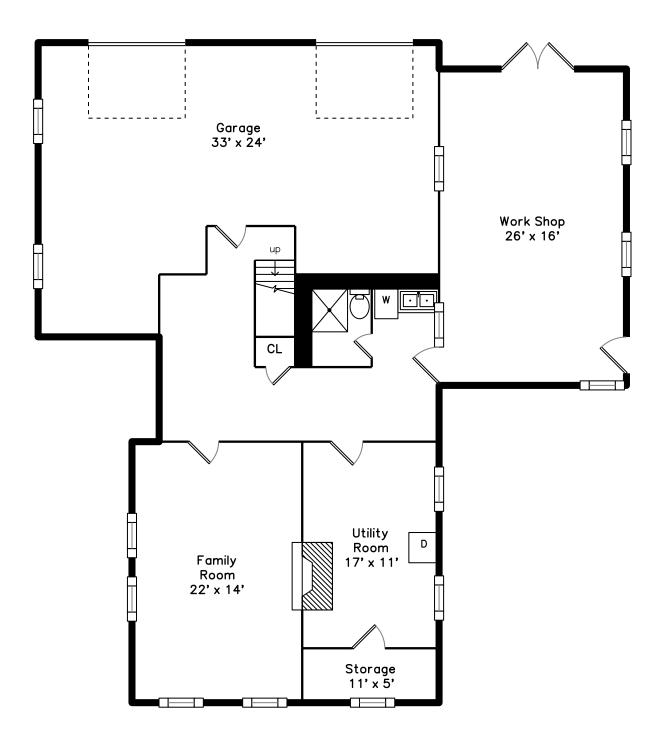




Main



Basement





Outside



Backyard



Backyard



Outside



Backyard



Backyard



Living Room



Living Room



Living Room



Living Room



Outside



Backyard



Foyer



Living Room



Family Room



Family Room



Kitchen



Family Room



Kitchen



Family Room



Kitchen



Dining



Dining



Bedroom



Primary Bedroom



Primary Bedroom



Bedroom



Bedroom



Primary Bedroom



Bedroom







Bathroom



Bonus Room



Bonus Room



Bathroom



Bonus